

ASSEMBLY INSTRUCTIONS COASTER FINE FURNITURE



Fine Furniture for every stage of life

222702 Nightstand

REVISION 0 : 10/16/2018 REVISION 1 : 12/18/2020

COASTERFURNITURE.COM

ITEM: **222702**

ASSEMBLY INSTRUCTIONS



ASSEMBLY TIPS:

- 1. Remove hardware from box and sort by size.
- 2. Please check to see that all hardware and parts are present prior to start of assembly.
- 3. Please follow attached instructions in the same sequence as numbered to assure fast & easy assembly.



WARNING!

- 1. Don't attempt to repair or modify parts that are broken or defective. Please contact the store immediately.
- 2. This product is for home use only and not intended for commercial establishments.



ASSEMBLY TIME

5 MINUTES

PARTS IDENTIFICATION

A NIGHTSTAND



1PC

B LEG



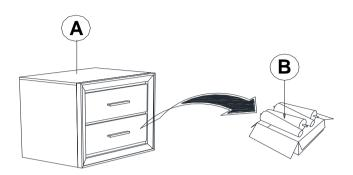
4PCS

ITEM: **222702**

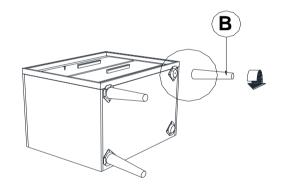
ASSEMBLY INSTRUCTIONS



STEP 1



STEP 2



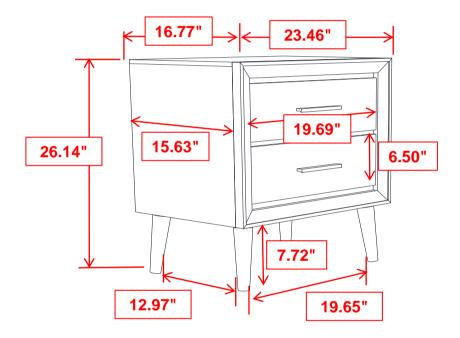
STEP 3 COMPLETE







INNER SIZE OF DRAWER: 17.01" x 12.64" x 4.21"



Note: Dimension tolerence ± 5%