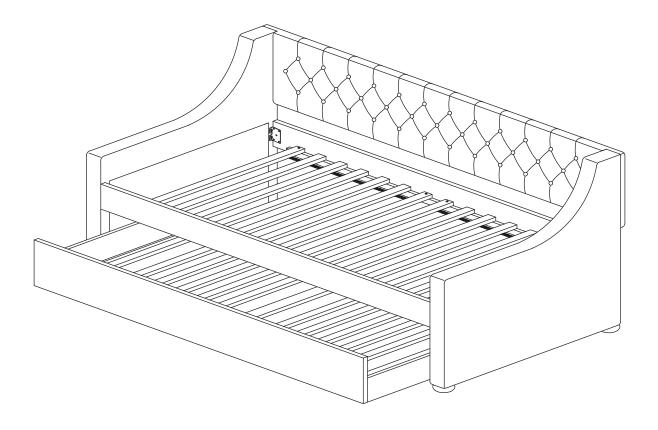


ASSEMBLY INSTRUCTIONS COASTER FINE FURNITURE



Fine Furniture for every stage of life

305883 (B1&B2) *Daybed*

ASSEMBLY INSTRUCTIONS



ASSEMBLY TIPS:

- 1. Remove hardware from box and sort by size.
- 2. Please check to see that all hardware and parts are present prior to start of assembly.
- 3. Please follow attached instructions in the same sequence as numbered to assure fast & easy assembly.



WARNING!

- 1. Don't attempt to repair or modify parts that are broken or defective. Please contact the store immediately.
- 2. This product is for home use only and not intended for commercial establishments.



ASSEMBLY TIME

35 MINUTES

PARTS IDENTIFICATION

B1 (BOX 1)										
Α	LEFT SIDE PANEL		1PC	D	ROLL SLAT (7PCS)		2SETS			
В	RIGHT SIDE PANEL		1PC	E	TRUNDLE SIDE PANEL		2PCS			
С	BUN FOOT		4PCS	F	TRUNDLE ROLL SLAT (5PCS)		2SETS			
B2 (BOX 2)										
G	BACK PANEL		1PC	К	TRUNDLE BACK PANEL		1PC			
Н	FRONT RAIL		1PC	L	TRUNDLE SLAT		3PCS			
ı	BACK RAIL		1PC	М	CASTER WITH		6SETS			
J	TRUNDLE FRONT PANEL		1PC		SCREW					

NOTE:

Phillips head screw driver is required in the assembly process; however, manufacturer does not provided this item.



ASSEMBLY TIPS:

- 1. Remove hardware from box and sort by size.
- 2. Please check to see that all hardware and parts are present prior to start of assembly.
- 3. Please follow attached instructions in the same sequence as numbered to assure fast & easy assembly.



WARNING!

- 1. Don't attempt to repair or modify parts that are broken or defective. Please contact the store immediately.
- 2. This product is for home use only and not intended for commercial establishments.

HARDWARE IDENTIFICATION

Z-B2 (BOX 2) - HARDWARE PACK IS LOCATED IN 305883 (B2)

1	SHORT BOLT (M8 x 20MM - RBW)	(a)	16PCS	6	FLAT HEAD SCREW (M4 x 32MM - RBW)	<u>3</u>	16PCS
2	LONG BOLT (M6 x 50MM - RBW)	(Manananana)	20PCS	7	SMALL ALLEN WRENCH (M4 x 100MM - BLK)		1PC
3	LOCK WASHER (15/64" x 13 Ø - RBW)		16PCS	8	BIG ALLEN WRENCH (M5 x 65MM - BLK)		1PC
4	BIG FLAT WASHER (15/64" x 19 Ø - RBW)	0	4PCS				
5	SMALL FLAT WASHER (15/64" X 13 Ø - RBW)	0	12PCS				

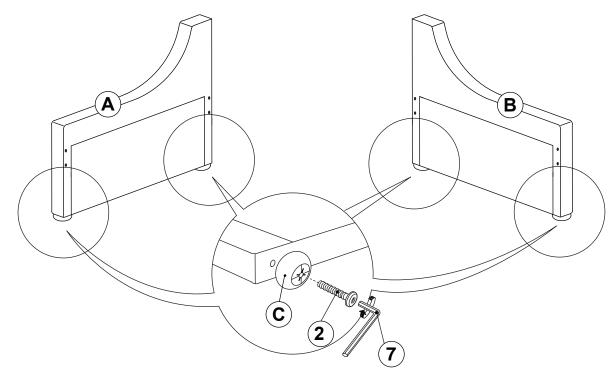
NOTE:

Phillips head screw driver is required in the assembly process; however, manufacturer does not provided this item.

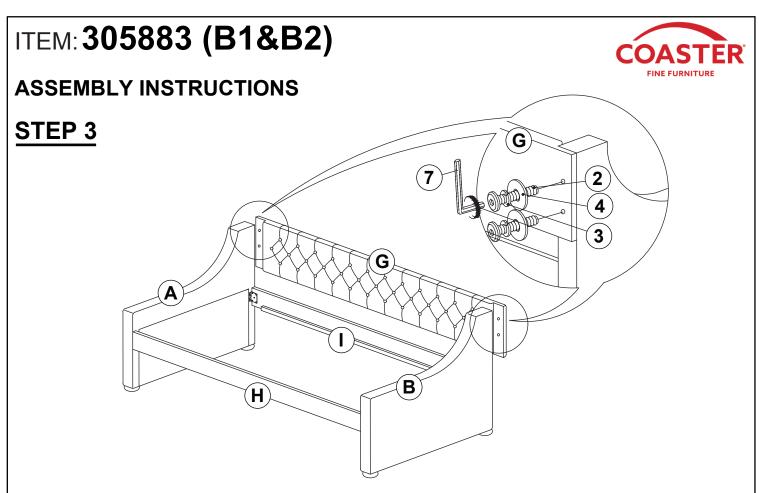


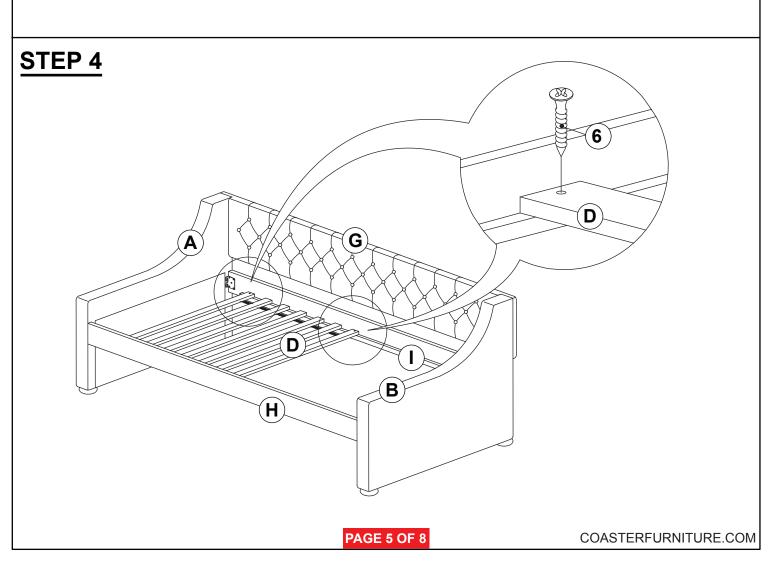
ASSEMBLY INSTRUCTIONS

STEP 1



STEP 2 A 1 B COASTERFURNITURE.COM

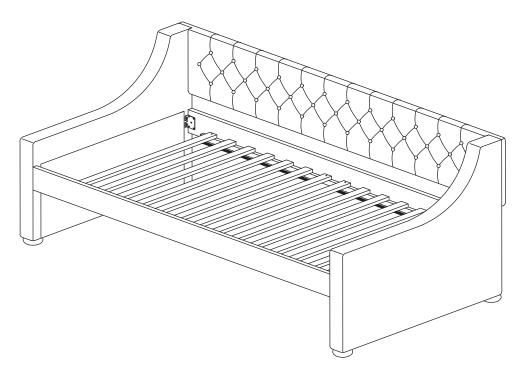




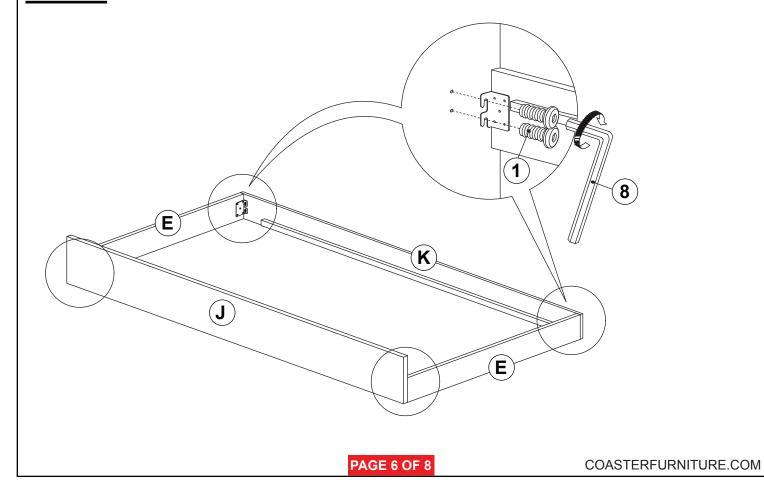
COASTER

ASSEMBLY INSTRUCTIONS

STEP 5



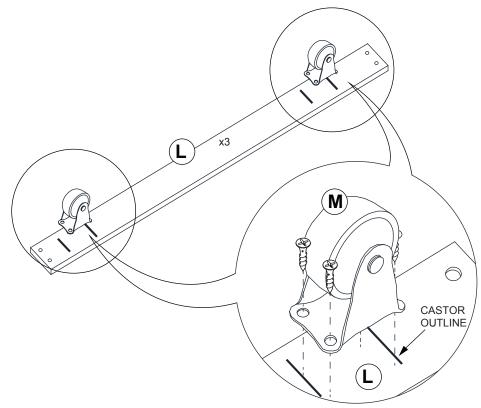
STEP 6



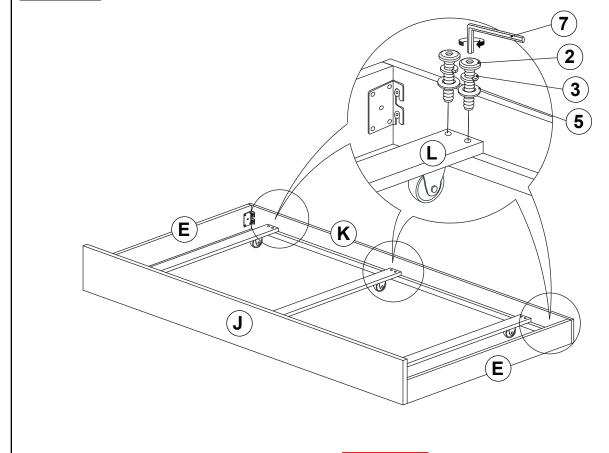


ASSEMBLY INSTRUCTIONS





STEP 8



PAGE 7 OF 8

COASTERFURNITURE.COM

