

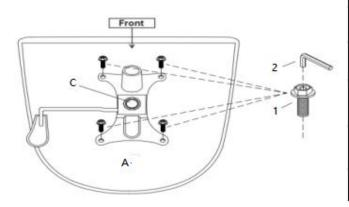
ASSEMBLING INSTRUCTIONS

ITEM NO.:7024-CCH-GRY

THANK YOU FOR PURCHASING THIS QUALITY PRODUCT.

BE SURE TO CHECK ALL PACKING MATERIAL CAREFULLY FOR SMALL PARTS THAT MAY HAVE COME LOOSE INSIDE THE CARTON DURING TRANSIT.

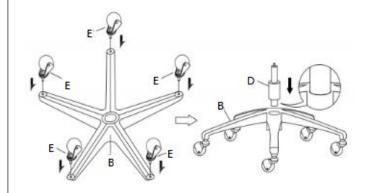
STEP 1



PART LIST

| No | DESC. | SIZE(mm) | SKETCH | QTY |
|----|-------------------|--------------|--------|------|
| A | Seat | 550*660*540 | | 1pc |
| В | Base | 690*690*30 | 大 | 1pc |
| С | Control Mechanism | | | 1pc |
| D | Cylinder column | 8cm distance | Ĵ | 1pc |
| E | Castor | dia50 | F | 5pcs |

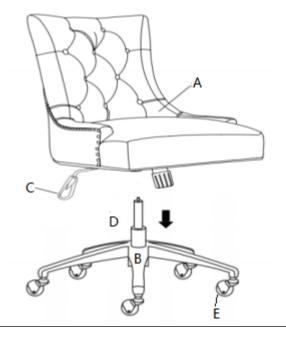
STEP 2



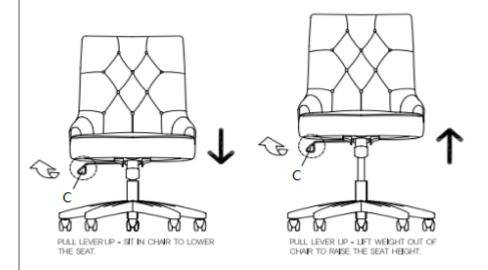
HARDWARE LIST

| NO | DESC | SIZE (mm) | SKETCH | QTY |
|----|-----------|--------------|--------|------|
| 1 | Bolt | M8*25 | | 4PCS |
| 2 | Allen Key | 5mm | | 1pc |

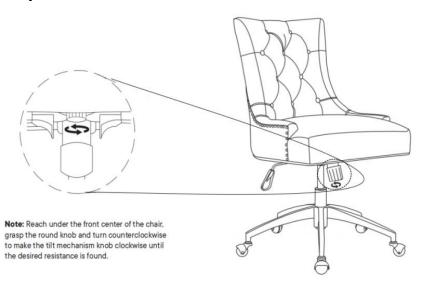
STEP 3



Step 4



Step 5



FINISHED

